

Chem MT 1-6 Cheat Sheet

by rubycitalan via cheatography.com/68269/cs/17194/

The Scientific Method

Chemistry is the science that deals with the materials of the universe and the changes that these materials undergo.

Steps:

- 1. State the problem and collect data (make observations)
- 2. Formulate hypotheses. A hypothesis is a possible explination for the observation.
- 3. Preform Experiments. Gather new information that allows us to decide whether the hypothesis is supported by the new information we have learned

Measurements and Calculations

Scientific notation expresses a number as a product of a number between 1 and 10 and the appropriate power of 10.

Ex. $(100 = 1.0 \times 10^{2}, 0.010 = 1.0 \times 10^{-2})$

If the decimal is moved to the left, the power of 10 is *positive*; if the decimal is moved to the right, the power of 10 is *negative*.

Unit Prefixes

	Common Prefixes	used with SI Units	
Prefix	Symbol	Meaning	Order of Magnitude
giga-	G	1 000 000 000	109
mega-	M	1 000 000	106
kilo-	k	1 000	10 ³
hecto-	h	100	10 ²
deka-	da	10	10 ¹
	base unit	1	10°
deci-	d	0.1	10-1
centi-	С	0.01	10-2
milli-	m	0.001	10-3
micro-	μ	0.000 001	10'6
nano-	n	0.000 000 001	10-9

Significant Figures

The numbers recorded in a measurement are called **significant figures**.

1. *Nonzero integers* always count as significant figures. Ex. (4567 has four nonzero integers that count as significant figures.)

2. Zeros.

Significant Figures (cont)

a. *leading zeros* never count as significant figures. Leading zeros are all zeros that *precede* nonzero integers.

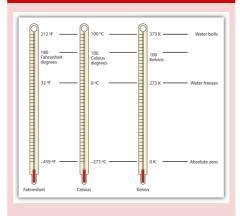
b. *captive zeros* always count as significant figures. Captive zeros are zeros that fall in between two nonzero digits.

c. trailing zeros are sometimes significant figures. Trailing zeros are zeros right at the end of a number. They are **only** significant if the number is written with a decimal. (Ex. The number 100 only has one SF 1; but the number 100. has three SF.

3. *Exact Numbers* never limit the number of significant figures in a calculation.

Significant figures also apply to scientific notation.

Temperature Conversion



TC Equations

Temperature in Kelvins = Temperature in Celsius + 273

Temperature in Celsius = Temperature in

Temperature in Fahrenheit = 1.80(Temperature in Celsius) +32

TC Equations (cont)

Temperature in Celsius = Temperature in Fahrenheit - 32 / 1.80

Density, Mass, and Volume



Elements and Compounds

An **element** is a substance that cannot be broken down into other substances by chemical means.

When elements combine, they form **compounds**, which are substances that can be broken down into elements by chemical means.

Pure Substances and Mixtures

A *pure substance* is either an element or compound.

A *mixture* can be defines as something that has variable composition.

Mixtures can be classified as either homogeneous or heterogeneous.

A homogeneous mixture is the same throughout. This type of mixture is also called a solution.

A *heterogeneous* mixture contains regions that have different properties from those of other regions.

These mixtures can be separated through distillation and filtration.

Mixtures





By **rubycitalan** cheatography.com/rubycitalan/

Published 24th September, 2018. Last updated 24th September, 2018. Page 1 of 3. Sponsored by **ApolloPad.com**

Everyone has a novel in them. Finish Yours! https://apollopad.com



Chem MT 1-6 Cheat Sheet

by rubycitalan via cheatography.com/68269/cs/17194/

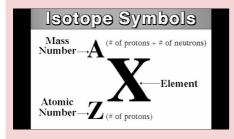
Dalton's Atomic Theory

- 1. Elements are made of tiny particles called atoms
- 2. All atoms of a given element are identical.
- 3. The atoms of a given element are different from those of any other element.
- 3. Atoms of one element can combine with atoms of other elements to form compounds. A given compound always has the same relative numbers and types of atoms.
- 4. Atoms are indivisible in the chemical process. Atoms are not created nor destroyed in chemical reactions. A chemical reaction simply changes the way the atoms are grouped together.

Atom Structure



Isotopes



Periodic Table



lons

An *ion* is an atom or molecule with a net electric charge due to the loss or gain of one or more electrons.

A *cation* is a positively charged ion; an ion that has lost electrons.

An *anion* is a negatively charged; an atom that has gained electrons.

Alkali Metals are the most reactive metals that can form cations easily by only needing to lose one valence electron.

Halogens are the most reactive nonmetals that can form anions easily by only needing to gain one valence electron.

Noble Gasses have 8 valence electrons so they are already stable.

An ionic bond is a chemical bond resulting from the attraction between oppositely charged ions.

A chemical compound must have a net charge of 0 (zero)

Ionic charges

1															8
	2									3	4	5	6	7	
Li*	Be ²⁺												O2-	F-	
Na ⁺	Mg ²⁺									A13+			S2-	CI-	
K+	Ca ²⁺									Ga ³⁺			Se ²⁻	Br-	
Rb+	Sr ²⁺		Tran					catio	ns	In ³⁺			Te ²⁻	1-	
Cs+	Ba ²⁺		with	vario	ous c	harge	28.								

Common Simple Cations and Anions

Cation	Name	Anion	Name
H+	hydrogen	H-	hydride
Li+	lithium	F-	fluoride
Na+	sodium	CI-	chloride
K+	potassium	Br-	bromide
Cs+	cesium	 -	iodide

Common Simple Cations and Anions (cont) Be²⁺ beryllium O²⁻ oxide

Mg ²⁺	magnesium	S ² -	sulfide	
Ca ²⁺	calcium			
Ba ²⁺	barium			
Al ³⁺	aluminum			
Ag+	silver			

Common Type II Cations

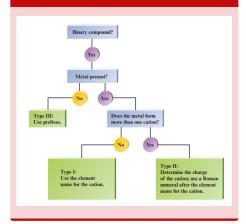
zinc

Zn2+

lon	Systematic Name	Older Name
Fe ³⁺	iron(III)	ferric
Fe ²⁺	iron(II)	ferrous
Cu ²⁺	copper(II)	cupric
Cu+	copper(I)	cuprous
Co ³⁺	cobalt(III)	cobaltic
Co ²⁺	cobalt(II)	cobaltous
Sn ⁴⁺	tin(IV)	stannic
Sn ²⁺	tin(II)	stannous
Pb ⁴⁺	lead(IV)	plumbic
Pb ²⁺	lead(II)	plumbous
Hg ²⁺	mercury(II)	mercuric
Hg2 ²⁺	mercury(I)	mercurous

Mercury(I) ions always occur bound together in pairs to form Hg2²⁺.

Nomenclature





Published 24th September, 2018. Last updated 24th September, 2018. Page 2 of 3. Sponsored by ApolloPad.com

Everyone has a novel in them. Finish Yours! https://apollopad.com



Chem MT 1-6 Cheat Sheet

by rubycitalan via cheatography.com/68269/cs/17194/

Common Polyatomic Ions.

Ion	Name	Ion	Name			
NH ₄ ⁺	ammonium	CO ₃ 2-	carbonate			
NO ₂ -	nitrite	HCO ₃ -	hydrogen carbonate			
NO ₃ -	nitrate		(bicarbonate is a widely used common name)			
SO ₃ 2-	sulfite	CIO-	hypochlorite			
SO ₄ 2-	sulfate	CIO ₂ -	chlorite			
HSO ₄ -	hydrogen sulfate (bisulfate is a widely used common name)	CIO ₃ -	chlorate			
		CIO ₄ -	perchlorate			
OH-	hydroxide	C ₂ H ₃ O ₂ -	acetate			
CN-	cyanide	MnO ₄ -	permanganate			
PO ₄ 3-	phosphate	Cr ₂ O ₇ 2-	dichromate			
HPO ₄ 2-	hydrogen phosphate	CrO ₄ ²⁻	chromate			
H ₂ PO ₄ -	dihydrogen phosphate	O ₂ 2-	peroxide			

Rules for Naming Acids

If the anion does not contain oxygen, the acid is named with the prefix *hydro-* and the suffix *-ic* attached to the rootname of the element.

Ex. HCI= hydro-chlor-ic acid

2. When anions contain oxygen, the acid name is formed from the root name of the central element of the anion or the anion name with the suffix of *-ic* or *-ous*.

When the anion name ends in *-ite*, the suffix *-ic* is used.

(Ex. H2SO4 = SO42-(sulfate) = Sulfric Acid)

When the anion name ends in -ite, the suffix - ous is used in the acid name.

(Ex. H2SO3 = SO3²- (sulfite) = Sulfurous acid)

Chemical Equations

We represent a chemical reaction by writing a **chemical equation** in which the chemical reactions (the **reactants**) are shown to the left of an arrow and the chemicals are formed by the reaction (the **products**) are shown to the right of the arrow.

In the process of balancing equations is that atoms are conserved in a chemical reaction.

The identities (formulas) of the compounds must never be changed in balancing a chemical equation.

Balancing Equations

Step 1 Read the description of the chemical reaction

Step 2 Write the unbalanced equation that summarizes the information from step 1.

Step 3 Balancing the equation by inspection, starting with the most complicated molecule. Proceed element by element to determine what coefficients are necessary so that the same number of each type of atom appears on both the reactant and the product side.

Step 4 Check to that the coefficients used, give the same number of each type of atom on both sides of the arrow. Also check to see that the coefficients used are the smallest integers that give the balanced equations. This can be cone by determining whether all coefficients can be divided by the same integer to give a set of smaller integer coefficients.



By **rubycitalan** cheatography.com/rubycitalan/

Published 24th September, 2018. Last updated 24th September, 2018. Page 3 of 3. Sponsored by **ApolloPad.com**Everyone has a novel in them. Finish Yours!
https://apollopad.com