Cheatography

TCA cycle2 Cheat Sheet by rhettbro via cheatography.com/133961/cs/27554/

ATP count

Acetyl CoA + 3 NAD⁺ + FAD + ADP + P₁ + 2 H₂O \longrightarrow 2 CO₂ + 3 NADH + FADH₂ + ATP + 2 H⁺ + CoA

- 1. Two carbon atoms enter the cycle, while two carbon atoms leave the cycle in the form of $\rm CO_2.$
- Four pairs of hydrogen atoms leave the cycle in four oxidation reactions: 3 pairs in NADH, one pair in FADH₂.
 One ATP produced from substrate-level phosphorylation.
- One ArP produced from substrate-level pros
 Two water molecules are consumed.
- 5. Total ATP produced from aerobic oxidation of glucose in liver: 2 × 5 NADH + 2 × 1 FADH₂ + 6 ATP – 2 ATP = 10 × 2.5 + 2 × 1.5 + 4 = 32 ATP

How to count

Stoichiometry of ATP synthesis

Each 360-degree rotation of c subunits and γ subunit: synthesis and release of 3 molecules of ATP

c subunits: 10-14, average 12

Each c subunit binds 1 H⁺: 12 H⁺ required for a 360-degree rotation, each ATP synthesis require 4 H⁺ (12/3)

NADH + H⁺: 10 H⁺ pumped into inter-membrane space for ATP synthesis, so 2.5 (10/4) ATP synthesized

FADH₂: 6 H⁺ pumped into inter-membrane space for ATP synthesis, so 1.5 (6/4) ATP synthesized

Total ATP produced from aerobic oxidation of glucose in liver: 2×5 NADH + 2×1 FADH₂ + 6 ATP - 2 ATP = $10 \times 2.5 + 2 \times 1.5 + 4 = 32$ ATP

Each tca cycle produces:

Two molecules of carbon dioxide.

By rhettbro

cheatography.com/rhettbro/

Three molecules of NADH.

Three hydrogen ions.

One molecule of FADH₂

One molecule of GTP.

Outline

The two carbon atoms that enter the cycle as the acetyl group.

the enzymes of the citric acid cycle are physically associated with one another.

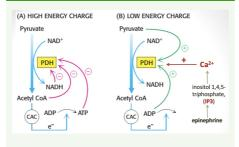
Substrate channeling; Metabolon

The cycle operates only under aerobic conditions, although oxygen does not participate directly in the cycle.

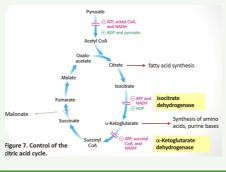
The pyruvate dehydrogenase complex is regulated allosterically and by reversible phosphorylation

ATP->ADP, H2O->Pi

energy charge

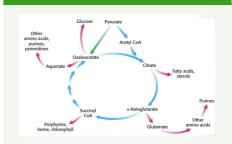


TCA cycle is controlled at several points



Published 14th April, 2021. Last updated 14th April, 2021. Page 1 of 1.

TCA cycle-Source of Biosynthetic Precursors



Outline

The citric acid cycle must be capable of being rapidly replenished if any are drawn off for biosynthesis, to allow the cycle to function

acetyl CoA can not convert into oxaloacetate or any other citric acid cycle intermediate

oxaloacetate can be formed by the carboxylation of pyruvate, a crucial role in gluconeogenesis, which is active only in the presence of acetyl CoA

Pyruvate to Oxaloacetate Pyruvate + CO₂ + ATP + H₂O \rightarrow oxaloacetate + ADP + P₁ + 2 H⁺ pyruvate carboxylase acetyl CoA \rightarrow ATP glucose, amino acids

Sponsored by **CrosswordCheats.com** Learn to solve cryptic crosswords! http://crosswordcheats.com