

AP Bio Unit 3 - Enzymes, Cell Processes & Feedback Cheat Sheet by njags21 via cheatography.com/122373/cs/22777/

energy

amics

first energy cannot be created or law of destroyed, can only be transf-thermo ormed from one form to another, dyn- ATP CAN BE DESTORYED/CR-amics EATED

(aka law of conservation of energy)

second during energy conversions, law of entropy increases thermo dyn-

More organized or built up compounds have more free energy and less entropy (i.e. glucose) and less organized have less free energy and more entropy (i.e. carbon dioxide).

can det how much free energy is available to do work in cell by calculating Gibbs free energy

if energy is released, reaction is exergonic, and triangle G is neg

if energy is absorbed, reaction is endergonic, G is positive

EXergonic reactions power ENDergonic ones

- a. Organisms use free energy for organization, growth and reproduction. Loss of order or free energy flow results in death.
- b. More free energy (ex. Food) than needed will be stored for growth (roots, glycogen, fat, etc.).
- d. Reactions can be coupled to maintain a system, ex. Photosynthesis and cell respiration

redox: one substance is reduce, another

is oxidized

oil rig

metabolism

sum of all the chemical reactions that take place in cells

catabolism reaction that breaks down

molecules

anabolism reaction the BUILD UP

molecules

met reactions take place in pathways, each of which serves a specific function

multistep pathways controlled by enzymes enable cells to carry out their chemical activities w remarkable efficiency

enzyme controlled reactions

enzymes do NOT provide energy for a reaction or enable one to occur that wouldn't on its own

enzymes serve as catalytic proteins that speed up reactions by lowering the activation energy

activation amount of energy needed to energy begin a reaction

enzymes only affect activation energy and activated complex (how much potential energy this needs/is at)

transition reactive (unstable) condition of state the substance after sufficient energy has been absorbed to

initiate the reaction

(is after reaches activated complex)

characteristics of enzymes

induced substrate enters the active site fit and induces enzyme to alter its model shape slightly so substrate fits better

lock and key abandoned bc active site must change

enzyme binds to its substrate(s) to form enzyme-substrate complex

enzymes NOT destroyed during a reaction, are reused

named after their substrate, name ends in "ase"

ex: sucrase hydrolyzes sucrose
enzymes catalyze reactions in both directions, to put together AND break apart
often require assistance from cofactors
(inorganic) or coenzymes (vitamins)
efficiency of enzymes affected by temp and pH

body temp too high, enzymes begin to denature and lose their unique conformation AND ability to function

inhibition of enzymatic reactions

regulated by controlling when and where diff enzymes are active can be done by switching on and off the genes that code for enzymes or by

^(competitive or non competitive inhibition)

regulating them once r made



By **njags21**

cheatography.com/njags21/

Not published yet. Last updated 17th May, 2020. Page 1 of 3. Sponsored by **ApolloPad.com**Everyone has a novel in them. Finish Yours!

https://apollopad.com



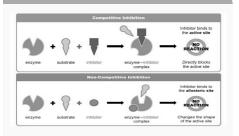
AP Bio Unit 3 - Enzymes, Cell Processes & Feedback Cheat Sheet by njags21 via cheatography.com/122373/cs/22777/

competitive inhibition



- -some compounds resemble substrate molecules and compete for the same active site on the enzymes
- -competitive inhibitors reduce amount of product by preventing/limiting the substrate from binding to the enzyme
- -can be overcome by increasing the concen of the susbtrate

non competitive inhibition



cooperativity

type if allosteric activation

binding of one substrate molecule to one active site of one subunit of the enzyme causes a change in the the ENTIRE molecule

locks all subunits in the active position amplifies response of an enzyme to its substrates

negative feedback

positive feedback



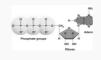
By njags21 cheatography.com/njags21/

hypothalamus//hormones

noncompetitive inhibition

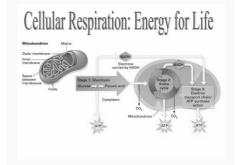
- -allosteric: a change in shape alters their efficiency
- -noncompetitive inhibitors/allosteric regulators bind to a site distinct and separate from the active site of the enzyme
- -causes enzyme to change in shape which inhibits enzyme from catalyzing substrate into product
- -active when product is formed (substrate binds)
- -inactive when no product is formed (inhibitor attached to allosteric site)
- -binding of either activator or inhibitor locks or stabilizes the allosteric enzymes in either the active or inactive form
- -feedback inhibition can be used to regulate a lengthy metabolic pathway. the end product of the pathway is the allosteric inhibitor for an enzyme that catalyzes an early step in the pathway

ATP



- -adenosine is adenine + ribose
- -atp is unstable, phosphates are all negatively charged and repel themselves -when one phosphate group is removed from atp by hydrolysis, more stable adp is formed
- -change from less stable molecule to more stable ALWAYS releases energy
- -provides energy for all cellular acrivites by transferring phosphates to another molecules

cellular respitation



Makes ATP for cell use; uses glucose and oxygen makes waste products of carbon dioxide and water; occurs in mitochondria; NADH is electron carrier used

glycolysis

- (1) occurs in cytoplasm; anaerobic
- (2) rearranges the bonds in glucose molecules, releasing free energy to form ATP from ADP through substrate-level phosphorylation resulting in the production of pyruvate.

2 atp + 1 glucose ->2 pyruvate (2 net +4atp atp)

enzyme that catalyzes third step, PFK is an allosteric enzyme

inhibits glycolysis when cell contains enough atp

if atp is present in large quantities, inhibits PFK by altering conformation of that enzyme and stops glycolysis

ex of how cell regulates atp production through allosteric inhibition

PFK is ENZYME

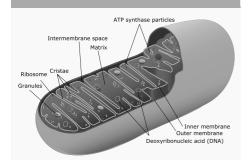
Not published yet. Last updated 17th May, 2020. Page 2 of 3. Sponsored by **ApolloPad.com**Everyone has a novel in them. Finish Yours!

https://apollopad.com



AP Bio Unit 3 - Enzymes, Cell Processes & Feedback Cheat Sheet by njags21 via cheatography.com/122373/cs/22777/

mitochondria structure



matrix-krebs cycle cristae membrane (inner membrane)-etc outer compartment (inter membrane space)-proton concen builds up

aerobic respiration: citric acid (krebs cycle)

- (1) occurs in mitochondrial matrix
- (3) occurs twice per molecule of pyruvate
- (4) Pyruvate is oxidized further and carbon dioxide is released; ATP is synthesized from ADP and inorganic phosphate via substrate-level phosphorylation and electrons are captured by coenzymes (NAD+ and FAD).
- (5) NADH and FADH2 carry electrons to the electron transport chain.

aerobic respiration: electron transport chain

- (1) The electron transport chain captures electrons, pumping H+ ions into the intermembrane space of the mitochondria.
- (2) Electrons are accepted by O2 molecule forming H2O

FINAL ELEC ACCEPTOR!!

aerobic respiration: electron transport chain (cont)

(3) Concentration of H+ builds up within inter-membrane space lowering the pH and ions rush through ATP synthase into the mitochondria matrix. Rush of ions "spins" ATP synthase protein, causing ADP and Pi to join forming ATP by oxidative phosphorylation

series of redox reactions

electroneg oxygen pulls electrons through the etc

NADH provides more energy for atp bc delivers elect to higher energy level in the chain

etc consists mostly of cytochromes proteins structurally similar to hemoglobin present in all aerobes

used to trace evolutionary relationships

oxidative phosphorylation and chemiosis

anaerobic respiration: fermentation

- a. No oxygen; cell only goes through glycolysis followed by fermentation
- b. Fermentation recycles NAD needed to restart glycolysis
- e. Fermentation does not make ATP but glycolysis does- 2ATP; very inefficient; sufficient for microorganisms

alcohol fermentation

c. alcohol fermentation ex. yeast cellsglucose ethyl alcohol + CO2+ NAD+

Not published yet. Last updated 17th May, 2020. Page 3 of 3.

lactic acid fermentation

d. lactic acid fermentation ex. muscle cellsglucose lactic acid + NAD+

photosynthetic pigments

 a. Photosynthetic organisms capture free energy present in sunlight and use water and carbon dioxide to make carbon products and free oxygen.

chloroplast structure

photosystems

light reactions

noncyclic photophosphorylation

cyclic photophosphorylation

calvin cycle // light INdependent reactions

photorespiration

modifications for dry environments

cinal link

https://cheatography.com/fatbuttluver/cheat-sheets/photosynthesis-cellular-respiration/

Sponsored by **ApolloPad.com**

Everyone has a novel in them. Finish Yours!

https://apollopad.com



By njags21 cheatography.com/njags21/