

The Pancres Cheat Sheet

by giofrombio via cheatography.com/59293/cs/15754/

Pancreas Basics

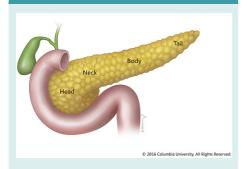
The pancreas is 6 to 8 inch gland organ composed of mostly exocrine tissue

It is located above the duodenum horizontally

The pancreas has a duct running through it that extends into smaller branches which is connected to the duodenum through a duct


The pancreas produces enzymes that aid in digestion and islets of Langerhans

Sections of the Pancreas



http://columbiasurgery.org/pancreas/pancreas-and-its-functions

Humor



http://memebase.cheezburger.com/tag/pancreas

Functions of the Pancreas

Exocrince Function Endocrine Function The endocrine Produce enzymes function of the assist digestion pancreas is based off of the islet cells (AKA occurring in the small intestine islets of Langerhans) Enzymes include The cells are in grape like structures within trypsin for proteins, amylase the pancreas that for carbs, and lipase release insulin and

glucagon directly to the blood stream

Insulin lowers blood

sugar and is often in

the body after a big

meal

When food is in the stomach the pancreas releases its enzymes (known as pancreatic juices) through the pancreatic duct that joins the common bile duct to form the ampulla of Vater that connects to the duodenum (first part of the small intestine)

for fats

Functions of the Pancreas (cont)

The enzymes help digest fats, carbohydrates, and proteins so they can be absorbed by the body as useful nutrients Glucagon raises blood sugar levels

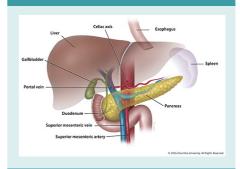
Keeping stable blood sugar levels is crucial to the function of the brain, liver, and kidneys

Role in Homeostasis

Balance blood sugar by releasing insulin or glucagon

Help the body digest macro-molecules crucial in providing the body energy

Location of the pancreas



The pancreas is located to some of the major blood vessels to facilitate the release of hormones into the bloodstream

http://columbiasurgery.org/pancreas/pancreas-and-its-functions



By **giofrombio** cheatography.com/giofrombio/ Published 10th May, 2018. Last updated 10th May, 2018. Page 1 of 2. Sponsored by **ApolloPad.com**Everyone has a novel in them. Finish Yours! https://apollopad.com



The Pancres Cheat Sheet

by giofrombio via cheatography.com/59293/cs/15754/

Role in Systems

Active in the endocrine system by releasing hormones insulin and glucagon. Contributes to the digestive system by producing enzymes for the small intestine.

Pancreatic Disorders

Pancreatitis

Acute or chronic inflammation of the pancreas due to premature release of enzymes in the pancreas and not the small intestine

Type 1 Diabetes

Innability for pancreas to produce insulin or glucagon

Type 2 Diabetes

Body tissue is resistant to glucagon and insulin thereby not responding to exposure of the hormone



By **giofrombio** cheatography.com/giofrombio/ Published 10th May, 2018. Last updated 10th May, 2018. Page 2 of 2. Sponsored by **ApolloPad.com**Everyone has a novel in them. Finish Yours! https://apollopad.com