

Thermodynamics final Cheat Sheet by Bama via cheatography.com/66428/cs/16580/

Air Standard Otto Cycle

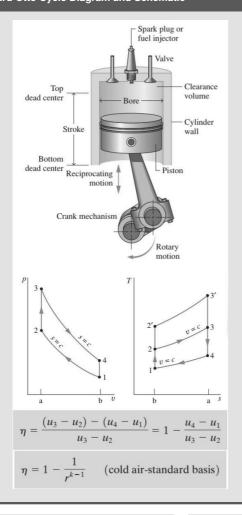
Process 1-2: An isentropic compression of the air as the piston moves from bottom dead center to top dead center.

Process 2–3: A constant-volume heat transfer to the air from an external source while the piston is at top dead center. This process is intended to represent the ignition of the fuel-air mixture and the subsequent rapid

Process 3-4: An isentropic expansion (power stroke).

Process 4-1: Completes the cycle by a constant-volume process in which heat is rejected from the air while the piston is at bottom dead center.

Air Standard Otto Cycle Diagram and Schematic



Second Law

Second Law of Thermodynamics

$$\oint \left(\frac{\delta Q}{T}\right)_{b} = -\sigma_{cycle}$$

$$\frac{dS}{dt} = \frac{\dot{Q}}{T} + \sum_{i} \dot{m}_{i} s_{i} - \sum_{i} \dot{m}_{e} s_{e} + \dot{\sigma}$$

$$S_{2} - S_{1} = \int_{1}^{2} \left(\frac{\delta Q}{T}\right)_{b} + \sigma$$

$$S_2 - S_1 = \int_1^2 \left(\frac{\delta Q}{T}\right)_h + \sigma$$

Efficiencies

Power = 1 - Qc / QH	Turbine = WACTUAL / WIDEAL
Refrigeration = Qc / QH - Qc	Comp or Pump = WIDEAL / WACTUAL
Heat = QH / QH - Qc	Regenerator = QACTUAL / QIDEAL

Ideal Gases

	==		
pv = RT	pV = mRT	CP = CV + R	Polytropic Process:
k = CP/CV	Pr = P / Pc	TR = T / Tc	pv ⁿ = constant

Exact Analysis of Isentropic Process for Ideal Air

Pr2 / Pr1 = P1 / P2 $V_{R2} / V_{R1} = V_2 / V_1$ Pressure ratio = P2/P1

Exact Analysis of Entropy Change in Ideal Gasses

Exact Analysis of Entropy change for Ideal Gas (Air) $\Delta s = \int_{l_1}^{l_1} \frac{c_p}{T} dT - R \ln(p_2/p_1) = s_2^0 - s_1^0 - R \ln(p_2/p_1) = \int_{l_1}^{l_1} \frac{c_p}{T} dT + R \ln(v_2/v_1)$



By **Bama**

cheatography.com/bama/

Not published yet. Last updated 7th August, 2018. Page 1 of 2.

Sponsored by ApolloPad.com

Everyone has a novel in them. Finish Yours! https://apollopad.com



Thermodynamics final Cheat Sheet by Bama via cheatography.com/66428/cs/16580/

Air Standard Diesel Cycle

The air-standard Diesel cycle is an ideal cycle that assumes heat addition occurs during a constant-pressure process that starts with the piston at top dead center. The cycle consists of four internally reversible processes in series.

Process 1-2 is the same as in the Otto cycle: an isentropic compression. Heat is not transferred to the working fluid at constant volume as in the Otto cycle, however. In the Diesel cycle, heat is transferred to the working fluid at constant pressure.

Process 2-3 also makes up the first part of the power stroke.

Process 3-4 is an isentropic expansion and is the remainder of the power stroke.


Process 4-1 As in the Otto cycle, the cycle is completed by a constant-volume process in which heat is rejected from the air while the piston is at bottom dead center. This process replaces the exhaust and intake processes of the actual engine.

MiscellaneousTds = du + pdvTds = du + vdpx = MVAPOR / MTOTALS = Sf + (x)SfG = Sf(1 - x) + SGExpansion valve: $\Delta h = 0$ Condensor: QoutEvaporator: QINFirst law: EIN - EOUT = Δ Esystemh = u + pvW = VI (electrical)

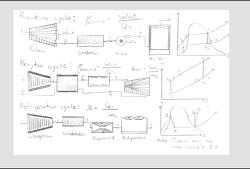
Specific Heat




Air Standard Diesel Cycle Diagram and Schematic



Cycles



Work





By **Bama** cheatography.com/bama/

Not published yet. Last updated 7th August, 2018. Page 2 of 2. Sponsored by **ApolloPad.com**Everyone has a novel in them. Finish Yours! https://apollopad.com